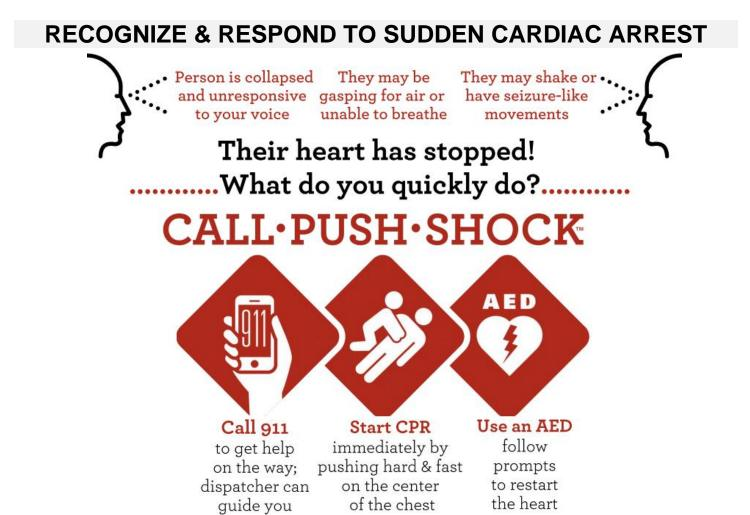
Rescue Union Sch Educating for the Future, Toge	nool District	CARDIAC HEALTH PLAN				
Insert Student Photo	School Site/Teacher: Cardiac Diagnosis:					
EMERGENCY CONTACTS:						
Mother/Father/Other: _			Contact #:			
Mother/Father/Other: _			Contact #:			
Mother/Father/Other: _			Contact #:			
ACTIONS TO BE TAKEN AT SCHOOL						
Any Chest Pain:						
🗹 Remove From Physical Activity, 🛛 Rest, 🗂 Student escorted to Health Office, 🔲 Call Parent,						
□ Call 911 to start EMS, □ Apply AED if even student to Alert/Awake,						
Student Feels Unwe	ell:					
🗹 Remove From Physical Activity, 🛛 Rest, 🗂 Student escorted to Health Office, 🗂 Call Parent,						
□ Call 911 to start EMS, □ Apply AED if even student to Alert/Awake						
Student has any characteristics	ange in level of conscious	ness or has syncop	al episode (passes o	out):		
🗹 Call 911 to start EMS, 🗹 Apply AED, 🗹 Initiate CPR if indicated, 🗹 Call parent/guardian						
> Other Actions:						

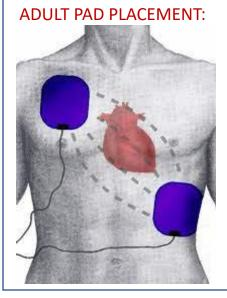
Parent/Guardian (name/signature):		Date:
Reviewed by Health Office (name/signature):		Date:
Reviewed by District RN (name/signature):		Date:
CONFIDENTIAL	(Front)	RUSD, rev. 04/2023



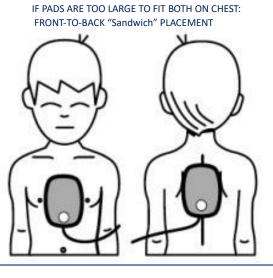
## ......YOU Can Save A Life!.....

ParentHeartWatch.org

## HOW TO USE AN AED: TURN IT ON & LISTEN TO THE INSTRUCTIONS



PEDIATRIC PAD PLACEMENT:



TO LEARN MORE: SCAN THIS QR CODE FROM THE AMERICAN HEART ASSOC



CONFIDENTIAL