

2023 FACILITIES MASTER PLAN





Facilities Master Plan Goals

The goal of a successful Facilities Master Plan provides administration and stakeholders with the appropriate information to assist in creating a realistic and equitable plan, that is flexible and adaptable to uncertainties.

Our team focuses on developing a plan that not only identifies, defines and prioritizes key maintenance, modernization and new construction projects, but also puts a strong emphasis on timing and availability of future funding at both the State and local level.



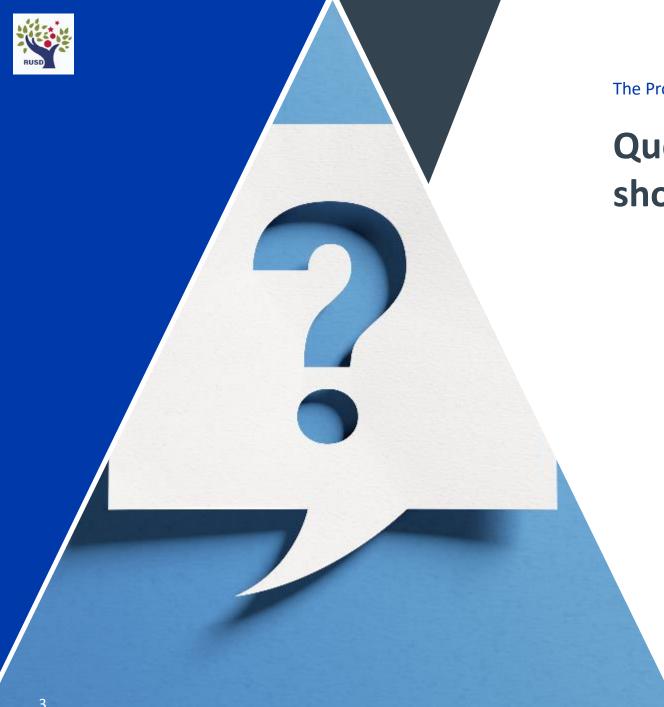




Why should you invest in a Facilities Master Plan

- Engages stakeholders
- Provides a visual representation of the district's goals & objectives
- Outlines both short-term & long-term projects including major modernization, deferred maintenance and new construction
- Plan for future General Obligation Bonds
- Maximize State funding resources & other grants
- Assists design teams such as architects & engineers
- Prepare for future enrollment trends





The Process

Questions a Facilities Master Plan should address

What are the District's needs?

How much will the scope of work cost?

What funding resources are available?

When will funding be available?





The Foundational Cornerstones for Success


1 Stakeholder Engagement

Demographics & Enrollment Projections

3 School Site Assessments

4 Future State & local Funding Analysis

FMP Develop Implementation Plan



Standard Stakeholder Engagement

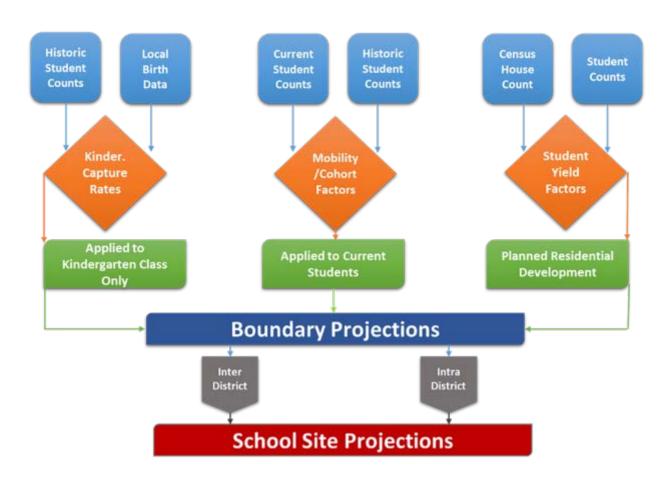
The Facilities Master Plan process is successful only if the stakeholders understand the planning process and have input into both the district's needs and proposed solution to address those needs

- 1 Stakeholder introduction Meetings
- 2 Teacher & staff surveys
- 3 Staff meeting during site assessment
- 4 Board workshop





Enrollment Projection







School Site Assessments

- Analyze crucial infrastructure such as HVAC, utilities, roofing, health, safety & security
- 2 Evaluate the district's current deferred maintenance procedures
- Assess how facilities accommodate current educational and support programs
- Do facilities create any negative impacts on students & teachers?
- 5 Equity of facilities across the district
- 6 Address future large scale new construction projects
- 7 Scope of work cost estimates





Future Funding Analysis



State Funding Options

Modernization Eligibility

New Construction Eligibility

Future Early Learning Grants



Local Funding Options

Developer Fees

Certificates of Participation (COP)

General Obligation Bonds (G.O.)

Mello-Roos/Community Facilities District (CFD)





Pasility Freblem Sulvers



Green Valley Elementary



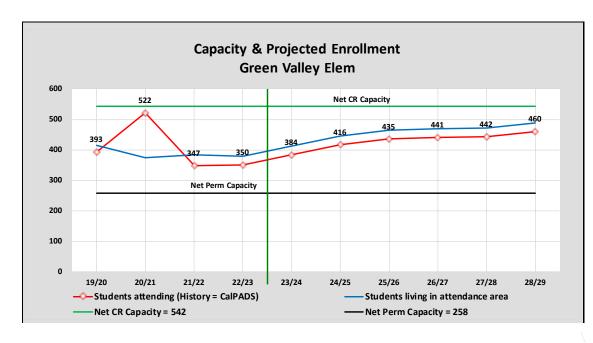








Green Valley Elementary





■ Portable Classrooms



Green Valley Elementary







Kindergarten Classrooms





Portable Buildings

Future Modernization Projects

Roofing

Utilities

Rehabilitate Playfields

Safety & Security

Flatwork (paving)

Upgrade Technology

Remodel Restrooms

Upgrade Classroom Interior Spaces

Future New Construction Projects

Shade Structure

Replace Portables with Permanent Modular/Permanent New Construction

Master Plan	Cost Estimate
Modernization	\$1,326,520
New Construction	\$8,060,520
Total Cost	\$9,387,040



Jackson Elementary



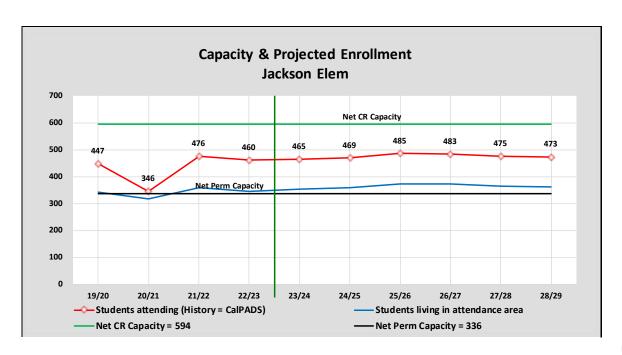


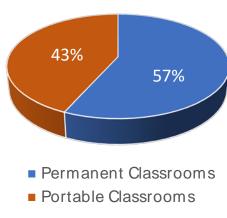






Jackson Elementary









Jackson Elementary







Water Damage Repair





Portable

Future Modernization Projects

Roofing

HVAC

Utilities

Safety & Security

Flatwork (paving)

Upgrade Technology

Remodel Restrooms

Upgrade Classroom Interior Spaces

Exterior Paint & Repairs

Future New Construction Projects

Shade Structure

Replace Portables with Permanent Modular/Permanent New Construction

Master Plan	Cost Estimate
Modernization	\$1,960,166
New Construction	\$11,414,000
Total Cost	\$13,374,166

16



Lake Forest Elementary



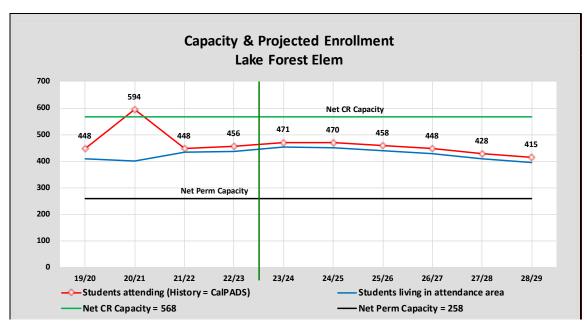


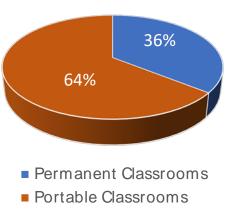






Lake Forest Elementary









Lake Forest Elementary







Portables





Paint Exterior

Future Modernization Projects

Roofing

Utilities

Safety & Security

Flatwork (paving)

Upgrade Technology

Remodel Restrooms

Upgrade Classroom Interior Spaces

Exterior Paint & Repairs

Future New Construction Projects

Shade Structure

Replace Portables with Permanent Modular/Permanent New Construction

Master Plan	Cost Estimate
Modernization	\$1,789,606
New Construction	\$14,664,000
Total Cost	\$16,453,606

20



Lakeview Elementary











Lakeview Elementary





Lakeview Elementary







Multipurpose/Cafeteria





Future Modernization Projects

Utilities

Safety & Security

Upgrade Technology

General Deferred Maintenance Projects

Future New Construction Projects

Shade Structure

DG (decomposed granite) track around field

Master Plan	Cost Estimate
Modernization	\$383,500
New Construction	\$1,495,000
Total Cost	\$1,878,500



Rescue Elementary



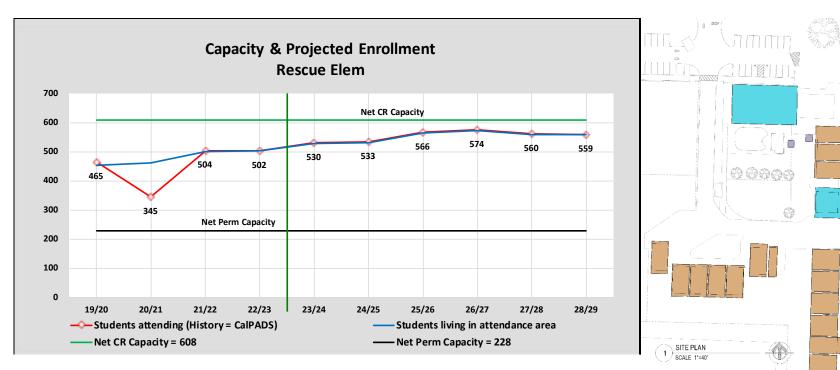


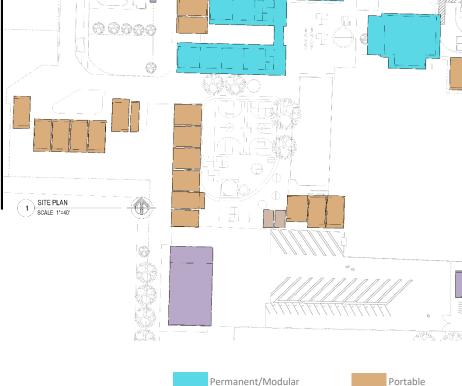


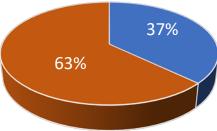




Rescue Elementary







■ Permanent Classrooms

■ Portable Classrooms



Rescue Elementary







Portables





Original Windows

Future Modernization Projects

Roofing

Rehabilitate Playfields

Utilities

Safety & Security

Upgrade Technology

Remodel Restrooms

Upgrade Classroom Interior Spaces

Exterior Paint & Repairs

Replace Original Windows

Future New Construction Projects

Replace Portables with Permanent Modular/Permanent New Construction

Master Plan	Cost Estimate
Modernization	\$3,486,956
New Construction	\$18,018,000
Total Cost	\$21,504,956

28



Marina Village Middle



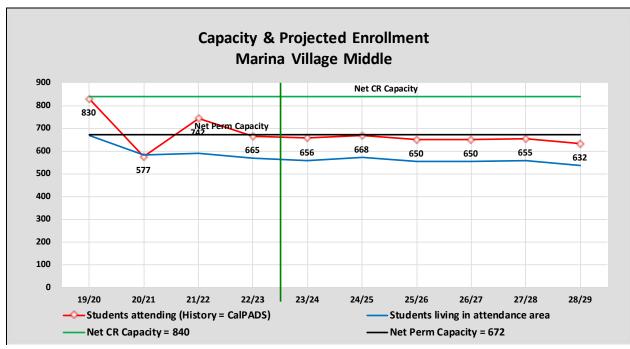


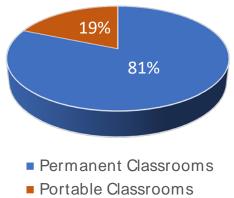


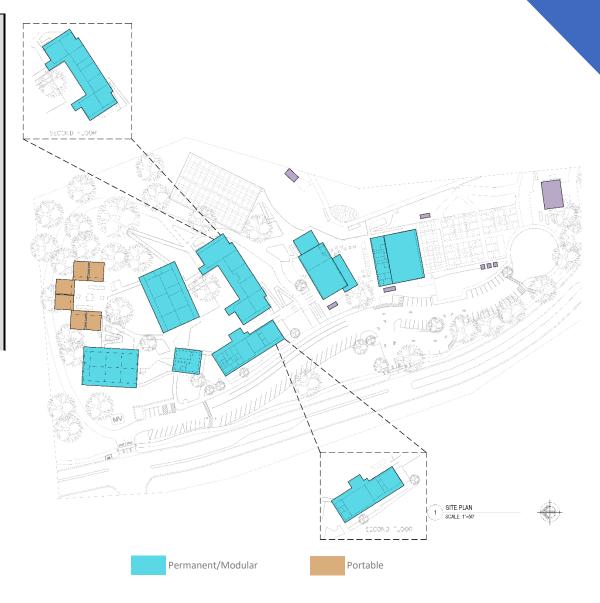




Marina Village Middle









Marina Village Middle



Portables



Classroom





Multipurpose

Future Modernization Projects

Roofing

Utilities

Safety & Security

Flatwork (paving)

Upgrade Technology

HVAC

Upgrade Classroom Interior Spaces

Exterior Paint & Repairs

Future New Construction Projects

Shade Structure

Replace Portables with Permanent Modular/Permanent New Construction

Master Plan	Cost Estimate
Modernization	\$2,609,521
New Construction	\$5,648,500
Total Cost	\$8,258,021



Pleasant Grove Middle



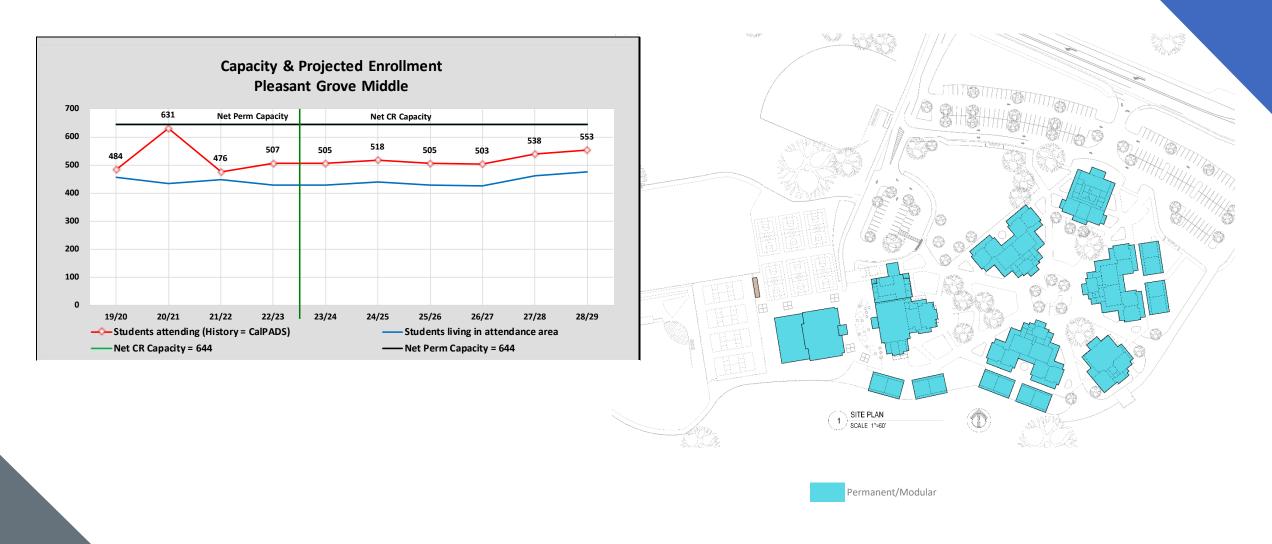








Pleasant Grove Middle





Pleasant Grove Middle








Repurpose Planters



Exterior Sports Courts



Paint Exterior

Future Modernization Projects

Roofing

Utilities

Safety & Security

Flatwork (paving)

Upgrade Technology

Landscaping

Upgrade Classroom Interior Spaces

Exterior Paint & Repairs

Master Plan	Cost Estimate
Modernization	\$2,750,670
New Construction	\$0
Total Cost	\$2,750,670



District Facilities









Facilities, Maintenance & Operations/Transportation

RESCUE UNION SCHOOL DISTRICT DISTRICT OFFICE

District Office & Technology

District Facilities

The Facilities, Maintenance, Operations and Transportation departments are housed on the southern end of Rescue Elementary School. During the assessment it was noted that the District needs a new bay shop with interior offices and storage. Transportation would also like to remodel the existing shop interior and add a new in-ground hydraulic lift.


The District Office and Technology offices are currently housed in portable buildings on the Green Valley Elementary campus. While not a focal point of the Master Plan scope of work, the District may need to eventually address these aging facilities and infrastructure.

Future New Projects MOT Upgrades Future District Office & Technology

Master Plan	Cost Estimate
MOT Upgrades	\$3,393,000
Future District Office	\$2,496,000
Total Cost	\$5,889,000



District Facilities




The District owns 21 acres of property of future expansion near the corner of Bass Lake Road and Serrano Parkway.

Sienna Ridge Property



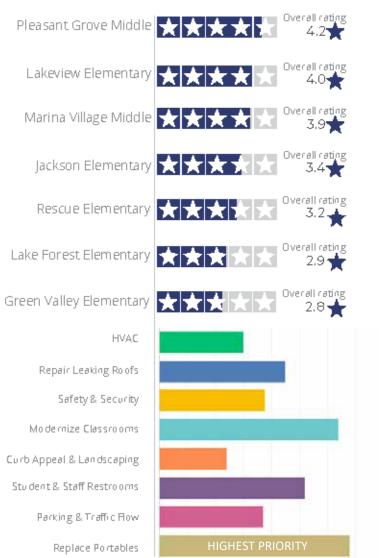
MASTER PLAN SUMMARY







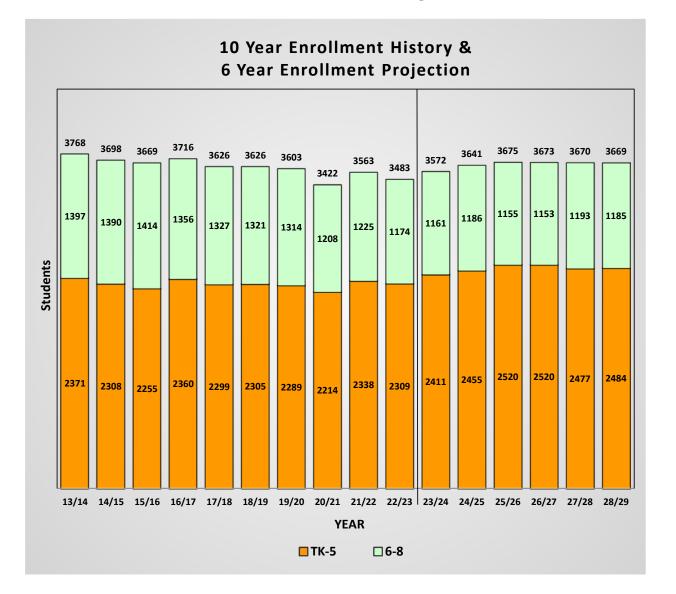
Stakeholder Engagement







Enrollment Projection







School Site Assessments

- Cost Estimates
- Total Master Plan Projects: \$73,606,959*
- Modernization Projects: \$14,306,939
- New Construction Projects: \$59,300,020

*Cost Estimates are based on 2023 rates and do not take into account future inflation adjustments.

Classroom Statistics

- Gross Classroom Count: 211
- 34% of classrooms are portables
 - Lake Forest 64% portable classrooms
 - Rescue 64% portable classrooms
 - Green Valley 52% portable classrooms
 - Jackson 43% portable classrooms
- Average age of Portables is 30 years old





Historic Funding

HISTORIC FUNDING 2000-2022 (STATE AND GENERAL OBLIGATION BONDS)							
<u>Date</u>	<u>Sit e</u>	Project Number	<u>Description</u>	<u>State</u> <u>Modernization</u>	State New Construction	Local General Obligation Bond	<u>Total Funds</u>
4/1/1998	GO Bond		Facilities; Technology, repairs, new classrooms	\$0	\$0	\$27,000,000	\$27,000,000
7/25/2000	Rescue Elementary	57/61978-00-001		\$352,502	\$0	\$0	\$352,502
9/15/2000	Green Valley Elementary	50/61978-00-001	Office/Library, Gym & 6 classrooms	\$0	\$3,103,876	\$0	\$3,103,876
2/19/2003	New Middle School	50/61978-00-002	Pleasant Grove Middle Construction	\$0	\$8,289,072	\$0	\$8,289,072
4/28/2003	New Elementary School	50/61978-00-003	Lakeview Elemenary Construction	\$0	\$7,285,882	\$0	\$7,285,882
9/20/2005	Jackson Elementary	57/61978-00-002		\$1,339,431	\$0	\$0	\$1,339,431
2/6/2008	Rescue Elementary	57/61978-00-003		\$622,052	\$0	\$0	\$622,052
4/1/2008	Rescue Elementary	50/61978-00-004	Kindergarten Building	\$0	\$974,659	\$0	\$974,659
7/29/2002	Marina Village	57/61978-00-005		\$4,446,896	\$0	\$0	\$4,446,896
			Totals	\$6,760,881	\$19,653,489	\$27,000,000	\$53,414,370

PENDING SUBMITTED STATE PROJECTS							
				<u>State</u>	State New_	Local General	
<u>Date</u>	Site	<u>Project Number</u>	<u>Description</u>	<u>Modernization</u>	<u>Construction</u>	Obligation Bond	<u>Total Funds</u>
SAB APPROVED	Green Valley Elementary	57/61978-00-006	Administration/Kindergarten Modernization	\$3,401,723	\$0	\$0	\$3,401,723
SAB APPROVED	Rescue Elementary	57/61978-00-007	Multipurpose Modernization	\$1,522,341	\$0	\$0	\$1,522,341
			Totals	\$4,924,064	\$0	\$0	\$4,924,064



Rescue Union School District Modernization Eligibility Analysis

Future State Funding

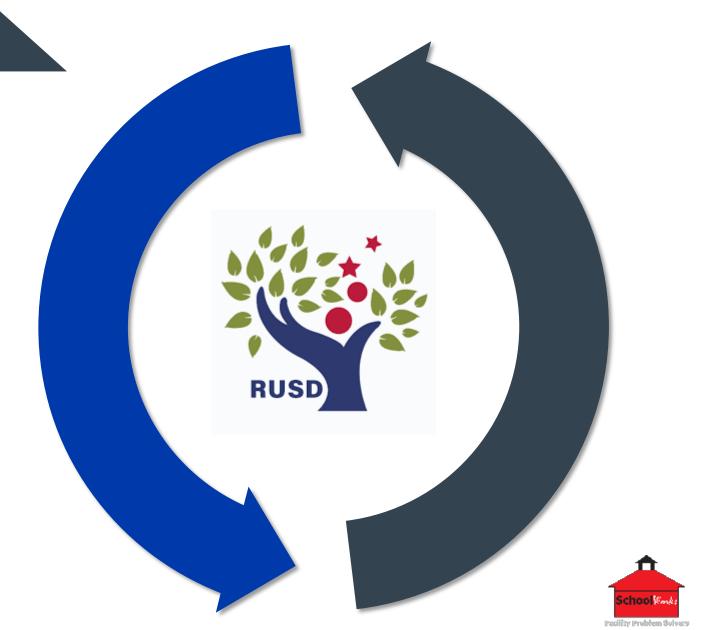
State Match (60%)	<u>2022</u>	<u>2023</u>	<u>2024</u>	<u>2025</u>	2026	<u>2027</u>	<u>2028</u>	<u>2029</u>
Green Valley Elem	\$59,257	\$59,257	\$59,257	\$59,257	\$59,257	\$59,257	\$59,257	\$59,257
Jackson Elem	\$920,814	\$920,814	\$920,814	\$920,814	\$920,814	\$920,814	\$920,814	\$920,814
Lake Forest Elem	\$2,674,050	\$2,674,050	\$2,674,050	\$2,674,050	\$2,674,050	\$2,674,050	\$2,674,050	\$2,674,050
Lakeview Elem	\$0	\$0	\$0	\$0	\$0	\$0	\$0	\$3,230,158
Rescue Elem	\$190,942	\$190,942	\$190,942	\$1,098,838	\$1,098,838	\$1,098,838	\$1,098,838	\$1,098,838
Marina Village Middle	\$215,518	\$215,518	\$215,518	\$215,518	\$215,518	\$215,518	\$215,518	\$215,518
Pleasant Grove Middle	\$0	\$0	\$0	\$0	\$0	\$2,997,907	\$2,997,907	\$2,997,907
Totals	\$4,060,581	\$4,060,581	\$4,060,581	\$4,968,478	\$4,968,478	\$7,966,385	\$7,966,385	\$11,196,543
Local Match (40%)	<u>2022</u>	<u>2023</u>	<u>2024</u>	<u>2025</u>	<u>2026</u>	<u>2027</u>	2028	<u>2029</u>
Green Valley Elem	\$39,505	\$39,505	\$39,505	\$39,505	\$39,505	\$39,505	\$39,505	\$39,505
Jackson Elem	\$613,876	\$613,876	\$613,876	\$613,876	\$613,876	\$613,876	\$613,876	\$613,876
Lake Forest Elem	\$1,782,700	\$1,782,700	\$1,782,700	\$1,782,700	\$1,782,700	\$1,782,700	\$1,782,700	\$1,782,700
Lakeview Elem	\$0	\$0	\$0	\$0	\$0	\$0	\$0	\$2,153,439
Rescue Elem	\$127,294	\$127,294	\$127,294	\$732,559	\$732,559	\$732,559	\$732,559	\$732,559
Marina Village Middle	\$143,679	\$143,679	\$143,679	\$143,679	\$143,679	\$143,679	\$143,679	\$143,679
Pleasant Grove Middle	\$0	\$0	\$0	\$0	\$0	\$1,998,605	\$1,998,605	\$1,998,605
Totals	\$2,707,054	\$2,707,054	\$2,707,054	\$3,312,318	\$3,312,318	\$5,310,923	\$5,310,923	\$7,464,362
Project Totals	2022	<u>2023</u>	<u>2024</u>	<u>2025</u>	<u>2026</u>	<u>2027</u>	2028	2029
Green Valley Elem	\$98,762	\$98,762	\$98,762	\$98,762	\$98,762	\$98,762	\$98,762	\$98,762
Jackson Elem	\$1,534,690	\$1,534,690	\$1,534,690	\$1,534,690	\$1,534,690	\$1,534,690	\$1,534,690	\$1,534,690
Lake Forest Elem	\$4,456,750	\$4,456,750	\$4,456,750	\$4,456,750	\$4,456,750	\$4,456,750	\$4,456,750	\$4,456,750
Lakeview Elem	\$0	\$0	\$0	\$0	\$0	\$0	\$0	\$5,383,597
Rescue Elem	\$318,236	\$318,236	\$318,236	\$1,831,396	\$1,831,396	\$1,831,396	\$1,831,396	\$1,831,396
Marina Village Middle	\$359,197	\$359,197	\$359,197	\$359,197	\$359,197	\$359,197	\$359,197	\$359,197
Pleasant Grove Middle	\$0	\$0	\$0	\$0	\$0	\$4,996,512	\$4,996,512	\$4,996,512
Totals	\$6,767,636	\$6,767,636	\$6,767,636	\$8,280,796	\$8,280,796	\$13,277,308	\$13,277,308	\$18,660,904



Next Step: Implementation Plan

- Adhere to the 4 Facilities Master Plan questions
- 2 Analyze each foundational cornerstone results
- Review District goals & objectives
- Rank projects based on priority & future available funding

The Facilities Master Plan is a living document that will require periodic updates. The Foundational Cornerstones should be review and reevaluated on an annual basis by District's guidance council.



Contact Us

Contact us for further information



Ken Reynolds: 916.733.0402 ken@schoolworksgis.com

Brett Merrick: 916.300.0590 brett@schoolworksgis.com



8700 Auburn Folsom Rd. Suite 200 Granite Bay, CA 95746





